

EPX 82 combines functional toughness, stiffness, and temperature resistance, making it useful for a variety of automotive, industrial, and consumer applications.

<b>Tensile Properties*</b> ISO 527-2, Type 1A, 5 mm/min	Metric	US
Tensile Modulus	2800 MPa	410 ksi
Yield Strength	80 MPa	10 ksi
Ultimate Tensile Strength	80 MPa	10 ksi
Elongation at Break	5%	5%

Flexural Properties* ASTM D790-B	Metric	US
Flexural Stress at 5% strain	130 MPa	19 ksi
Flexural Modulus (Chord, 0.5-1%)	3000 MPa	430 ksi

Impact Properties*	Metric	US
Gardner, ASTM D5420	0.5 J	0.4 ft-lb
Unnotched Charpy, ISO 179-1/1eA	25 kJ/m²	12 ft-lb/in <sup>2</sup>
Notched Charpy (Machined Notch), ISO 179-1/1eA	4.4 kJ/m <sup>2</sup>	2 ft-lb/in <sup>2</sup>
Unnotched Izod, ASTM D256	370 J/m	7 ft-lb/in
Notched Izod (Machined Notch), ASTM D256	45 J/m	0.8 ft-lb/in

Thermal Properties	Metric	US
Heat Deflection Temperature* at 0.455 MPa/66 psi, ASTM D648	130 °C	270 °F
Heat Deflection Temperature* at 1.82 MPa/264 psi, ASTM D64	120 °C	250 °F
Coefficient of Thermal Expansion (-60, 100 °C), ASTM E831	90 ppm/°C	50 ppm/°F
Heat Capacity, 23 °C, ASTM E1269	1.3 J/g-°C	0.3 BTU/lb-°F
Thermal Conductivity, ASTM C518	0.2 W/m-k	1.3 BTU/hr-ft-°F
Flammability, UL 94 (1.5 mm, 3.0 mm)	НВ	НВ

The information in this document includes values derived from printing various parts, reflects an approximation of the mean value of a range of values, and is intended for reference and comparison purposes only. This information should not be used for testing, design specification or quality control purposes. End-use material performance can be impacted by, but not limited to, design, processing, color treatment, operating and end-use conditions, test conditions, etc. Actual values will vary with build conditions. In addition, product specifications are subject to change without notice.

This information and Carbon's technical advice are given to you in good faith but without warranty. The application, use and processing of these and other Carbon products by you are beyond Carbon's control and, therefore, entirely your own responsibility. Carbon products are only to be used by you, subject to the terms of the written agreement by and between you and Carbon.

You are responsible for determining that the Carbon material is safe, lawful, and technically suitable for the intended application, as well as for identifying the proper disposal (or recycling) method consistent with applicable environmental laws and regulations. CARBON MAKES NO WARRANTIES OF ANY KIND, EXPRESSED OR IMPLIED, INCLUDING, BUT NOT LIMITED TO, WARRANTIES THE OF MERCHANTABILITY, FITNESS FOR A PARTICULAR USE, OR NON-INFRINGEMENT. Further, it is expressly understood and agreed that you assume and hereby expressly release Carbon from all liability, in tort, contract or otherwise, incurred in connection with the use of Carbon products, technical assistance and information. No license with respect to any intellectual property is implied.

Parts were processed using an M series printer and a Smart Part Washer with DPM as the solvent.

\*Samples were kept in dry conditions and tested within 24 hours.

Dielectric/Electric Properties	
Dielectric Strength, ASTM D149	18 kV/mm
Dielectric Constant, ASTM D150	3.4
Dissipation Factor, ASTM D150	0.007
Volume Resistivity, ASTM D257	5.0 E+15 ohm-cm
Comparative Tracking Index, ASTM D3638	600 V

General Properties	
Hardness, ASTM D2240	89 (instant), 88 (5 sec), Shore D
Density, ASTM D792	1.16 g/cm <sup>3</sup>
Density (liquid resin)	1.12 g/cm <sup>3</sup>
Taber Abrasion, ASTM D4060, CS-17, 1 kg, 100% vacuum	40 mg/ 1000 cycles

The information in this document includes values derived from printing various parts, reflects an approximation of the mean value of a range of values, and is intended for reference and comparison purposes only. This information should not be used for testing, design specification or quality control purposes. End-use material performance can be impacted by, but not limited to, design, processing, color treatment, operating and end-use conditions, test conditions, etc. Actual values will vary with build conditions. In addition, product specifications are subject to change without notice.

This information and Carbon's technical advice are given to you in good faith but without warranty. The application, use and processing of these and other Carbon products by you are beyond Carbon's control and, therefore, entirely your own responsibility. Carbon products are only to be used by you, subject to the terms of the written agreement by and between you and Carbon.

You are responsible for determining that the Carbon material is safe, lawful, and technically suitable for the intended application, as well as for identifying the proper disposal (or recycling) method consistent with applicable environmental laws and regulations. CARBON MAKES NO WARRANTIES OF ANY KIND, EXPRESSED OR IMPLIED, INCLUDING, BUT NOT LIMITED TO, WARRANTIES THE OF MERCHANTABILITY, FITNESS FOR A PARTICULAR USE, OR NON-INFRINGEMENT. Further, it is expressly understood and agreed that you assume and hereby expressly release Carbon from all liability, in tort, contract or otherwise, incurred in connection with the use of Carbon products, technical assistance and information. No license with respect to any intellectual property is implied.

Parts were processed using an M series printer and a Smart Part Washer with DPM as the solvent.

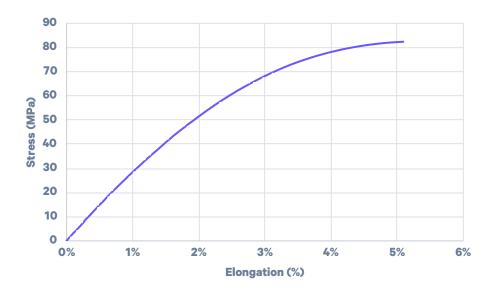
# EPX 82

## **Extended TDS**

## **EPX 82 Mechanical Properties**

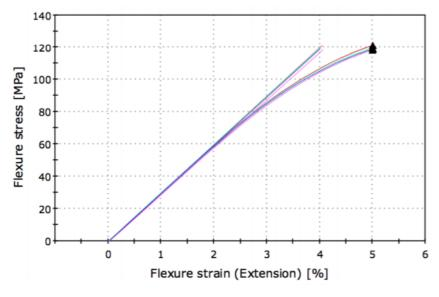
#### **Representative Tensile Curve**

ISO 527-2, Type 1A, 5 mm/min



#### **Representative Flexural Curve**

ASTM D790-B Samples are tested to 5% extension.



Flexural test method: ASTM D790-B, 40mm span, sample thickness: 3.18mm, dry

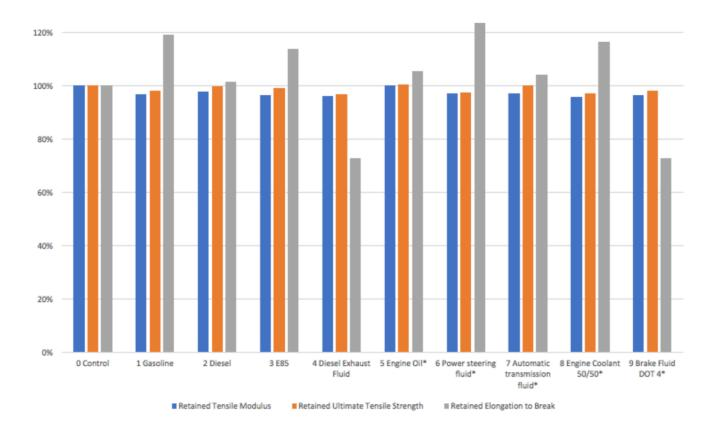
# **EPX 82 Chemical Compatibility**

	Mass Gain* (%)
Household Chemicals	
Bleach (NaClO, 5%)	< 5%
Sanitizer (NH <sub>4</sub> Cl, 10%)	< 5%
Distilled Water	< 5%
Sunscreen (Banana Boat, SPF 50)	< 5%
Detergent (Tide, Original)	< 5%
Windex Powerized Formula	< 5%
Hydrogen Peroxide (30%)	< 5%
Ethanol (95%)	5 - 15%
Industrial Fluids	
Engine Oil (Havoline SAE 5W-30)	< 5%
Brake Fluid (Castrol DOT-4)	< 5%
Airplane Deicing Fluid (Type I Ethylene Glycol)	-
Airplane Deicing Fluid (Type   Propylene Glycol)	-
Airplane Deicing Fluid (Type IV Ethylene Glycol)	-
Airplane Deicing Fluid (Type IV Propylene Glycol)	-
Transmission Fluid (Havoline Synthetic ATF)	< 5%
Engine Coolant (Havoline XLC, 50%/50% premixed)	< 5%
Diesel (Chevron #2)	< 5%
Gasoline (Chevron #91)	-
Skydrol 500B-4	< 5%
Strong Acid/Alcohol/Base	
Sulfuric Acid (30%)	< 5%
Sodium Hydroxide (10%)	< 5%

\*Percent weight gained after one week submersion following ASTM D543. Values do not represent changes in dimension or mechanical properties.

# **EPX 82 Chemical Compatibility cont.** USCAR2

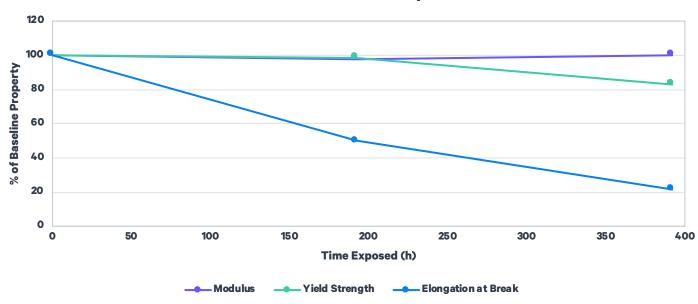
Epoxies as a chemical family exhibit excellent chemical resistance. EPX 82 shows similar performance, showing no surface blemishes and minimal change in tensile properties after chemical exposure simulating splash contact per USCAR2 conditions.



**Treatment Method:** Samples submerged in test liquid for 30 minutes at 23 °C or 50 °C (starred) then removed from test liquid and allowed to sit at ambient room temperature conditions for 1 week (samples were not wiped). **Test Method:** ISO 527-2, Type I, 5 mm/min

## **EPX 82 UV Aging**

Natural polymer aging can occur in the presence of light, sun, and heat. Carbon evaluated the UV aging performance of EPX 82 using ASTM D4459, which is intended to simulate indoor exposure of solar radiation through glass.



**EPX 82 UV Stability** 

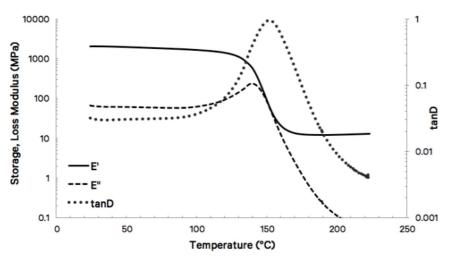
ASTM 4459: Q-Sun XE-1, 0.8 W/m<sup>2</sup> at 420 nm, 55 °C ASTM D638: Type V, 500 mm/min, average values represented

## **EPX 82 Thermal Properties**

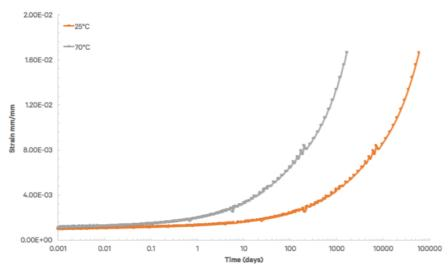
**DMA and Creep** 

EPX 82 has excellent heat resistance, with a heat deflection temperature (0.455 MPa) greater than 100 °C (exact value depends on sample conditioning - see Water Uptake section). EPX 82 exhibits a sharp transition in dynamic mechanical analysis. The low loss modulus and damping coefficient (tanD) correlate to excellent dimensional stability at elevated temperatures.

This is further reflected in tests of EPX 82's creep resistance. Creep time-temperature superposition is used to simulate long-term creep behavior.



Test method: TA Q800 DMA, single cantilever mode, 25-225°C sweep, 1°C/min, 1 Hz, 1mm sample, dry-as-printed

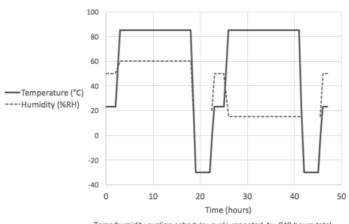


Creep TTS test method: TA Q800 DMA, single cantilever mode, 30x15x3.2 mm sample, 0-125°C sweep at 5°C increments with 5 minute isothermal and 10 minute deformation, 2 MPa applied load, dry

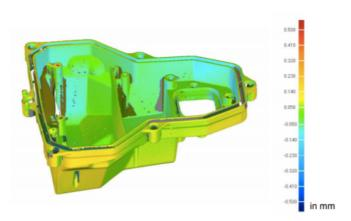
## **EPX 82 Material Endurance**

#### Automotive

EPX 82 is a cross-linked aromatic epoxy/amine, which leads to excellent retention of material properties during high temperature aging, temperature/humidity cycling, and thermal shock. EPX 82 can retain function with minimal property degradation after aging tests required for automotive and industrial brackets/mounts/housings.



Temp/humidity cycling schedule: cycle repeated 4x, 240 hours total



DC charger housing shows minimal dimensional change after automotive thermal/humidity cycling, with 95% of points within ±150um of initial

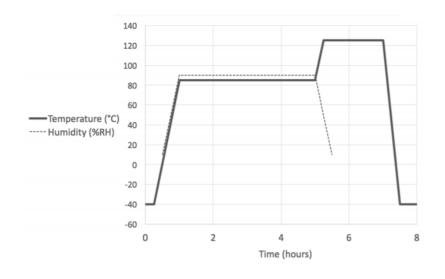
	Initial*	Retained after heat aging (168 h at 100 °C)	Retained after temp/ humidity cycling (240 h, cycle shown above)
Tensile Modulus	3000 MPa	100%	95%
Yield strength	70 MPa	100%	100%
Elongation at Yield	5%	100%	95%
Elongation at Break	10%	100%	90%
Notched Izod Impact (23°C)	50 J/m	100%	95%

\*Conditioned ASTM D638 Type V dogbones and Izod bars

## **EPX 82 Material Endurance cont.**

#### **Connectors**

EPX 82 is a cross-linked aromatic epoxy/amine, which leads to excellent retention of material properties during high temperature aging, temperature/humidity cycling, and thermal shock. EPX 82 can retain function with minimal property degradation after aging tests required for automotive and industrial brackets/mounts/housings.





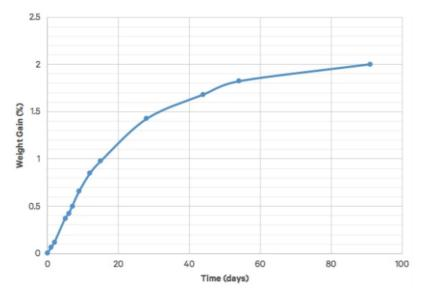
Electrical connecto	r testing	% Retained		
	Initial*	Heat aging: Temp/humidity cycling:		Thermal shock: 100 cycles, -40-125 °C
Tensile Modulus	3000 MPa	100%	95%	100%
Yield strength	70 MPa	110%	100%	105%
Elongation at Yield	5%	105%	95%	95%
Elongation at Break	10%	75%	90%	80%
Notched Izod Impact (23 °C)	50 J/m	100%	95%	95%

\*Conditioned ASTM D638 Type V dogbones and Izod bars

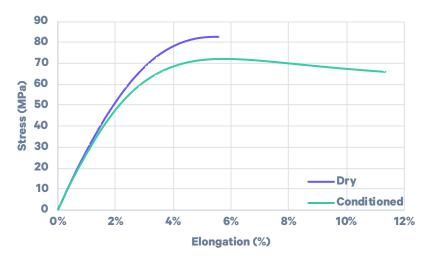
## **EPX 82 Water Uptake**

#### Connectors

Like the polyamide family of polymers (Nylons), EPX 82 absorbs and releases water from the atmosphere based on ambient humidity. This process is reversible and the impact of this moisture uptake on mechanical properties is relatively low due to the highly crosslinked nature of EPX 82. EPX 82 takes up approximately 2% by weight of water at 23 °C and 50% relative humidity in equilibrium conditions. This water leads to small decreases in modulus and yield strength, with accompanying increases in elongation and a decrease in heat deflection temperature (0.455 MPa) to approximately 105°C at equilibrium conditions.



Test method: ASTM D570 coupons (3" x 1" x 1/8"), conditioned at 23°C/50%RH



Conditioning method: Conditioned 2 weeks, 23°C/50%RH. ASTM D638 Type V dogbones

#### **EPX 82**

Conditioned Mechanical Properties

<b>Tensile Properties</b> ISO 527-2, Type 1A, 5 mm/min	Metric	US
Tensile Modulus	2800 MPa	410 ksi
Yield Strength	72 MPa	10 ksi
Ultimate Tensile Strength	67 MPa	10 ksi
Elongation at Break	> 5%	> 5%

Flexural Properties ASTM D790-B	Metric	US
Flexural Stress at 5% strain	110 MPa	16 ksi
Flexural Modulus (Chord, 0.5-1%)	2900 MPa	420 ksi

Impact Properties	Metric	US
Gardner, ASTM D5420, GC, 3.2 mm	0.56 J	0.41 ft-lb
Unnotched Charpy , ISO 179-1/1eA	26 kJ/m <sup>2</sup>	12 ft-lb/in <sup>2</sup>
Notched Charpy (Machined Notch), ISO 179-1/1eA	4.2 kJ/m <sup>2</sup>	2 ft-lb/in <sup>2</sup>
Unnotched Izod, ASTM D256	350 J/m	7 ft-lb/in
Notched Izod (Machined Notch), ASTM D256	42 J/m	0.8 ft-lb/in

Thermal Properties	Metric	US
Heat Deflection Temperature at 0.455 MPa/66 psi, ASTM D648	105 °C	220 °F
Heat Deflection Temperature at 1.82 MPa/264 psi, ASTM D64	90 °C	200 °F

The information in this document includes values derived from printing various parts, reflects an approximation of the mean value of a range of values, and is intended for reference and comparison purposes only. This information should not be used for testing, design specification or quality control purposes. End-use material performance can be impacted by, but not limited to, design, processing, color treatment, operating and end-use conditions, test conditions, etc. Actual values will vary with build conditions. In addition, product specifications are subject to change without notice.

This information and Carbon's technical advice are given to you in good faith but without warranty. The application, use and processing of these and other Carbon products by you are beyond Carbon's control and, therefore, entirely your own responsibility. Carbon products are only to be used by you, subject to the terms of the written agreement by and between you and Carbon.

You are responsible for determining that the Carbon material is safe, lawful, and technically suitable for the intended application, as well as for identifying the proper disposal (or recycling) method consistent with applicable environmental laws and regulations. CARBON MAKES NO WARRANTIES OF ANY KIND, EXPRESSED OR IMPLIED. INCLUDING, BUT NOT LIMITED TO, WARRANTIES THE OF MERCHANTABILITY, FITNESS FOR A PARTICULAR USE, OR NON-INFRINGEMENT. Further, it is expressly understood and agreed that you assume and hereby expressly release Carbon from all liability, in tort, contract or otherwise, incurred in connection with the use of Carbon products, technical assistance and information. No license with respect to any intellectual property is implied.

Parts were processed using an M series printer and a Smart Part Washer with DPM as the solvent. Conditioned values were measured after 1 week at 23 °C and 50% relative humidity.

## **EPX 82 Vehicle Interior Air Quality** (VIAQ)

EPX 82 passes stringent odor, fogging, and emissions standards required for interior automotive applications.

Material Emissions - Automotive					
	Test Method	Results	General Target		
Odor	VDA 270	Grade: 3.5	< 4		
Volatile Organics (VOC)	VDA 278	3 ppm	< 100 ppm		
Fogging	DIN 75201, Method B, Gravimetric	0.04 mg	< 2 mg		
Semi-Volatile Organics (FOG)	VDA 278	0 ppm	< 250 ppm		

	Test Report	No. 4548	3732/A-01		Te	est Repor	t No. 454	8732/A-01		
	DI	75201 B					VDA 270			
	: Cart	inc.			Client	: Car	bon, Inc.			
	: Test	t according to D	IN 75201 B		Order	: Ode	our test acc. to V	DA 270		
e received	: 04/0	5/2018 (sent)			Sample received	: 04/0	05/2018 (sent)			
d out by	- 50		ESENIUS Gmb		Conditioning	:70	lays at 23*C			
rourby	Am		rk 10, 45699 He		Carried out by	Am		ESENIUS GmbH rk 10, 45699 Her isthouse		
eriod	: May	2018			Test period	: May	2018			
ioning	:7 da	rys at 23°C			Test method	: VD/	A 270 B3 (Nove	mber 2016)		
ethod				s the gravimetric placed on the bottom of		De	termination of	the odour chara	acteristics of m	naterials
	tem ther con	ling-plate. The perature of 100 mostatic bath. densed on the	prepared beake 1 ± 0,3°C for 16 The condensable	h inside a controlled e constituents G re determined by	Devices	pr giv At	epared will be ven environment ter each period I be tested by th	glass plate (air positioned in a tal parameters: 8 the odour chara ree Testers. r/air conditioning	warming cham 0 °C / 2 h. acteristics of ea	nber unde ich sample
quipment		da master / HA	AKE CPA 225D		DURIUS .		mperature	and conclusioning	, which can by the ca	
No.	SGS IF Sample number	G <sub>e</sub> in mg	G <sub>1</sub> in mg	G in mg	Date of measurement			25/05/2018		
1	180438932	638,45	638,51	0,06	80°C / 2 h			/DA 270	Fir	al Scor 3,5
2	180438932	631,17	631,18	0,01		Tester 1 3,5	Tester 2 3,5	Tester 3 3,0	Spec. B3	Sco 3,3
		fogging vi (mea 0.04 i	n)		Specification: A – (10 ± 1) g B – (20 ± 2) cm <sup>2</sup> C – (50 ± 5) cm <sup>3</sup>			Benchmark: 1 – imperceptibl 2 – perceptible, 3 – clear percep	undisturbing	ing
		0,041			*200 cm²			4 – disturbing 5 – strong distur 6 - intolerable	ting	
DIDP-standard (~ 0,65 mg)	0,67 r									
	0,67 r 0,05 r	ng			SBS INSTITUT PRESENAUS Growth	In Mainel 14 0-65	232 Taunustain 11+48	6129.344-0 1+49.612		
(~ 0,65 mg) Blank		ng		page 13 of 18	SISS INSTITUT FREIENIUS Guider	In Maiori 14 D-65	232 Taunustain 11+43			

#### Test Report No. 4548732/A-01

VDA 270


	VDA 278
Client	: Carbon, Inc.
Sample received	: 04/05/2018 (sent)
Conditioning	: 7 days at 23°C
Carried out by	: SGS INSTITUT FRESENIUS GmbH, Am Technologiepark 10, 45699 Herten, TRP Automotive Testhouse
Test period	: May/June 2018
Test method	: VDA 278 (October 2011)

In the test method VDA 278 -Thermodesorption analysis of organic emission for the characterization of non-metallic car materials - of the association of the german automotive industry (VDA) the substances are measured which are emitted at 90°C (VOC) and 120°C (FOG). For this purpose a sample of the test material is heated in a current of inert gas, and the substances released are frozen out in the refrigerated injector of the gas chromatograph. After separation of the mixture of substances, the individual substances are, as far as possible, identified by means of a mass-sensitive detector. The VOC and FOG measurements are carried out with the **same test** samples. Quantification of the gaseous emissions (VOC) is made against an external toluene standard, while the condensable emissions (FOG) are quantified against hexadecane (C16-n-alkane). The individual concentrations are given in ppm (mg/kg) as total emissions in toluene or hexadecane equivalents. The substances which could be identified within the total emission are individually listed in the raw data.

The identified substances have also been examined for the extent to which they are classified in the applicable edition of Regulation (EG) No. 1272/2008 (CLP Regulation) including ATP and Annexe in the Carc., Muta. and Repr. 1A, 1B, 2.

Devices:

- Gerstel TDS incl. Autosampler
- Gerstel Kaltaufgabesystem KAS 4
  GC Hewlett-Packard 6890
- Mass Selective Detector "MS" Hewlett-Packard 5973



## **EPX 82 Biocompatibility**

#### **Biocompatibility Testing**

Printed parts were provided to NAMSA for evaluation in accordance with ISO 10993-5, *Biological evaluation of medical devices - Part 5: Tests for in vitro cytotoxicity* and ISO 10993-10, *Biological evaluation of medical devices - Part 10: Test for irritation.* Parts were processed using an M series printer and a Smart Part Washer with DPM as the solvent. The results for all tests indicated that EPX 82 passed the requirements for biocompatibility according to the above tests. **Carbon has not conducted ISO 10993-10,** *Biological evaluation of medical devices - Part 10: Test for skin sensitization (GPMT).* **<b>Carbon makes no representation and is not responsible for the results of any biocompatibility tests other than those specified above.** 

#### Disclaimer

Biocompatibility results may vary based on printing and/or post-processing procedures.

Subscriber acknowledges the contents of this document are subject to the Terms and Conditions outlined in the Subscription Agreement, including the Restrictions on Use section.

DO NOT USE CARBON MATERIALS IN MEDICAL APPLICATIONS INVOLVING IMPLANTATION IN THE HUMAN BODY OR CONTACT WITH BODY FLUIDS OR TISSUES UNLESS THE MATERIAL HAS BEEN PROVIDED FROM CARBON UNDER A WRITTEN CONTRACT THAT IS CONSISTENT WITH THE CARBON POLICY REGARDING MEDICAL APPLICATIONS AND EXPRESSLY ACKNOWLEDGES THE CONTEMPLATED USE. CARBON MAKES NO REPRESENTATION, PROMISE, EXPRESS WARRANTY OR IMPLIED WARRANTY CONCERNING THE SUITABILITY OF THESE MATERIALS FOR USE IN IMPLANTATION IN THE HUMAN BODY OR IN CONTACT WITH BODY FLUIDS OR TISSUES. If Carbon has permitted in the Subscription Agreement use of the Carbon printer for applications that require biocompatibility, Subscriber acknowledges that it is the responsibility of Subscriber, its respective customers and end-users to determine the biocompatibility of all printed parts for their respective uses.

Carbon, Inc. | www.carbon3d.com 1089 Mills Way Redwood City, CA 94063 1 (650) 285-6307