



PROJECT:	Magna-1	UNIT TAG:		QUANTITY:	1
		TYPE OF SERVICE:	Cast Iron Pump Configuration		
REPRESENTATIVE:	Hurley Engineering	SUBMITTED BY:	Devin Carle	DATE:	
ENGINEER:	TBD	APPROVED BY:		DATE:	
CONTRACTOR:	TBD	ORDER NO.:		DATE:	



### MAGNA1 32-60 F

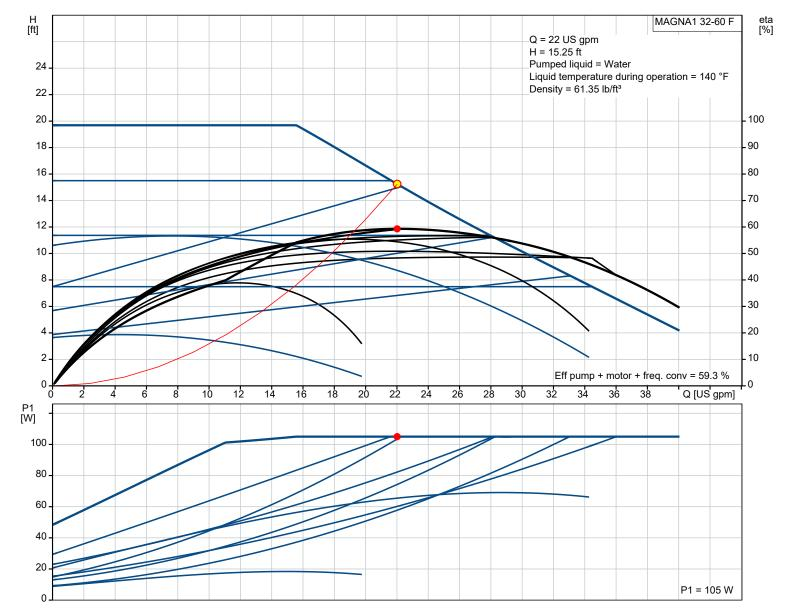
The simple option for a job well done. The product has an intuitive user interface, which is especially fit for replacement of older circulators. The ideal choice for basic functionality needs.

Product photo could vary from the actual product

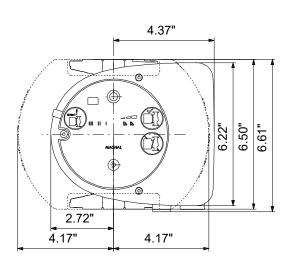
Conditions of Service					
Flow:	22 US gpm				
Head:	15.25 ft				
Efficiency:	59.3 %				
Liquid:	Water				
Temperature:	140 °F				
NPSH required:	ft				
Specific Gravity:	0.985				

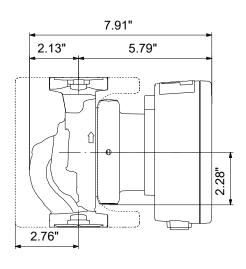
Pump Data	
Maximum operating pressure:	174.05 psi
Liquid temperature range:	14 230 °F
Maximum ambient temperature:	104 °F
Approvals:	98544607
Flange standard:	GF
Pipe connection:	GF15/26/40/43
Product number:	On request

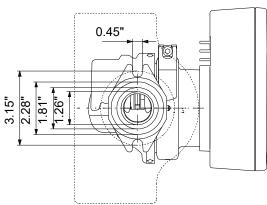
Motor Data
P1 max: 8.71 .. 107 W
Rated voltage: 115-230 V
Main frequency: 60 Hz
Enclosure class: X4D
Insulation class: F











#### Materials:

Pump housing: Cast iron
Pump housing: EN-GJL-250
Pump housing: ASTM A48-250B
Impeller: PES 30%GF



Created by: Phone:

**Date:** 4/22/2021

Count

Description

**MAGNA1 32-60 F** 



Product No.: On request

MAGNA1 circulator pump with easy selection of pump setting

The pump is of the canned-rotor type, i.e. pump and motor form an integral unit without shaft seal and with only two gaskets for sealing.

The bearings are lubricated by the pumped liquid.

In order to avoid problems in connection with disposal, great importance has been attached to using as few different materials as possible.

A pump with no maintenance requirements and extremely low life cycle cost.

#### Heating systems

- Main pump
- mixing loops
- heating surfaces
- · air-conditioning surfaces.

The MAGNA1 circulator pumps are designed for

circulating liquids in heating systems with variable flows where it is desirable to optimize the setting of the pump duty point, thus reducing energy costs. The pumps are also suitable for domestic hot-water systems.

To ensure correct operation, it is important that the sizing range of the system falls within the duty range of the pump.

The pump is also suitable for systems with

hot-water priority as an external signal can

immediately force the pump to operate according to the max. curve, for example in solar-heating systems.

#### Benefits

- · Safe selection.
- · Simple installation.
- Low energy consumption. All MAGNA1 pumps comply with the EuP requirements.
- Nine light fields for indication of pump setting. Three proportional-pressure curves, three constant-pressure curves and three fixed-speed curves are available.
- Low noise level.
- · No maintenance and long life.

Liquid:

Pumped liquid: Water
Liquid temperature range: 14 .. 230 °F
Selected liquid temperature: 140 °F
Density: 61.35 lb/ft³

Technical:

Actual calculated flow: 22 US gpm
Resulting head of the pump: 15.25 ft
TF class: 110
Approvals on nameplate: 98544607

Materials:

Pump housing: Cast iron

EN-GJL-250 ASTM A48-250B

Impeller: PES 30%GF

Installation:

Range of ambient temperature: 32 .. 104 °F Maximum operating pressure: 174.05 psi

Flange standard: GF

Pipe connection: GF15/26/40/43

Pressure stage: PN12



Created by: Phone:

Date: 4/22/2021

Count

Description

Port-to-port length: 6 1/2 in

Electrical data:

Power input - P1: 8.71 .. 107 W

Main frequency: 60 Hz

Rated voltage: 1 x 115-230 V Maximum current consumption: 0.28 .. 1.01 A

Enclosure class (IEC 34-5): X4D Insulation class (IEC 85): F

Others:

Energy (EEI): 0.20 Net weight: 11.9 lb Gross weight: 14.3 lb Shipping volume: 0.35 ft<sup>3</sup> Country of origin: US

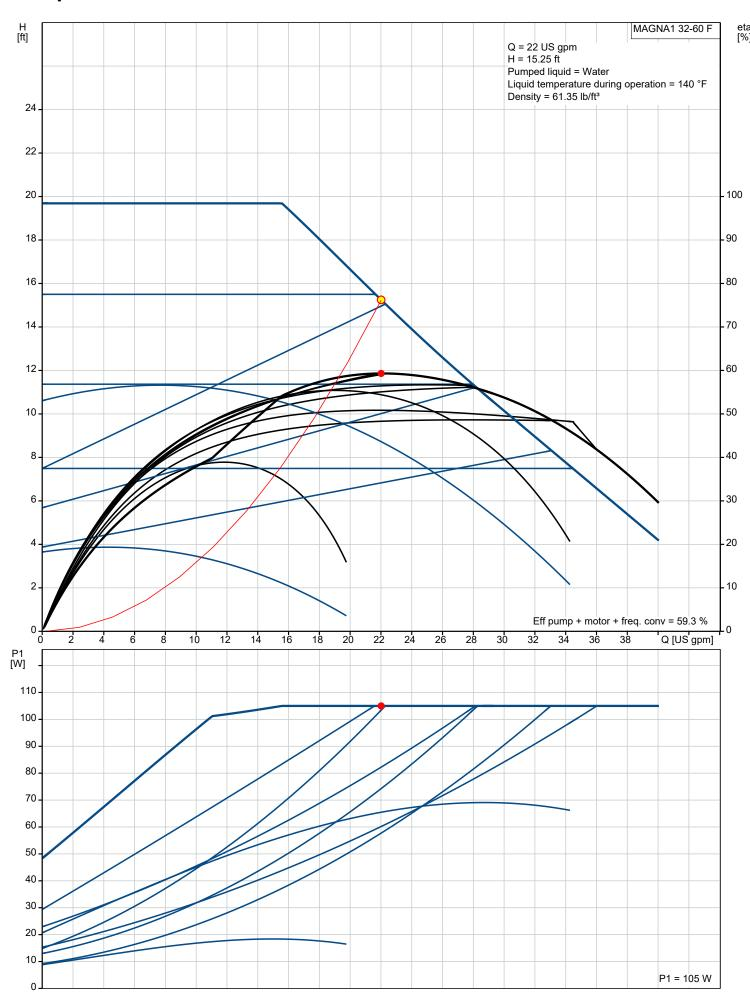
Custom tariff no.: 8413.70.2005



Created by: Phone:

**Date:** 4/22/2021

## On request MAGNA1 32-60 F 60 Hz





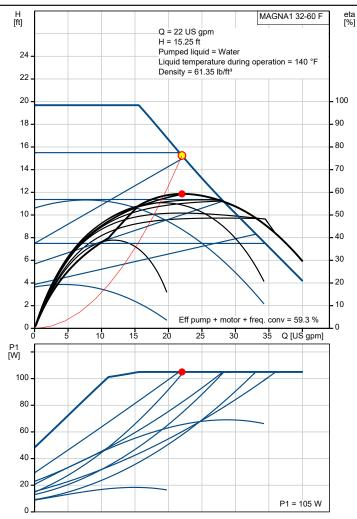
Created by: Phone:

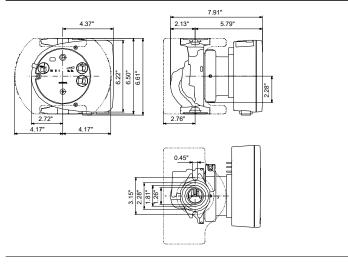
**Date:** 4/22/2021

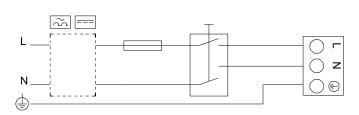
Description	Value	
General information:		
Product name:	MAGNA1 32-60 F	
Product No.:	On request	
EAN:	On request	
Technical:		
Actual calculated flow:	22 US gpm	
Resulting head of the pump:	15.25 ft	
Head max:	19.69 ft	
TF class:	110	
Approvals on nameplate:	98544607	
Model:	В	
Materials:		
Pump housing:	Cast iron	
Pump housing:	EN-GJL-250	
Pump housing:	ASTM A48-250B	
Impeller:	PES 30%GF	
Installation:		
Range of ambient temperature:	32 104 °F	
Maximum operating pressure:	174.05 psi	
Flange standard:	GF	
Pipe connection:	GF15/26/40/43	
Pressure stage:	PN12	
Port-to-port length:	6 1/2 in	
Liquid:		
Pumped liquid:	Water	
Liquid temperature range:	14 230 °F	
Selected liquid temperature:	140 °F	
Density:	61.35 lb/ft³	
Electrical data:		
Power input - P1:	8.71 107 W	
Main frequency:	60 Hz	
Rated voltage:	1 x 115-230 V	
Maximum current consumption:	0.28 1.01 A	
Enclosure class (IEC 34-5):	X4D	
Insulation class (IEC 85):	F	
Others:		
Energy (EEI):	0.20	
Net weight:	11.9 lb	
Gross weight:	14.3 lb	
Shipping volume:	0.35 ft <sup>3</sup>	
Country of origin:	US	
O 1 1	0440 70 0005	

8413.70.2005

Custom tariff no .:





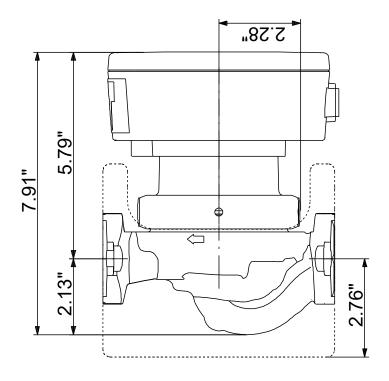


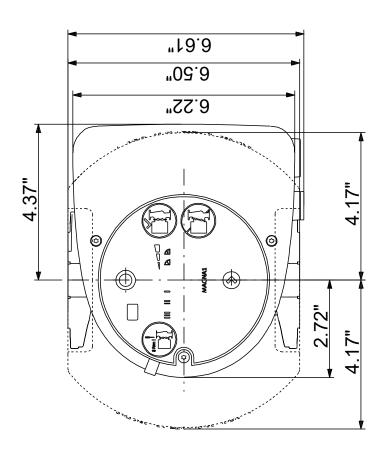


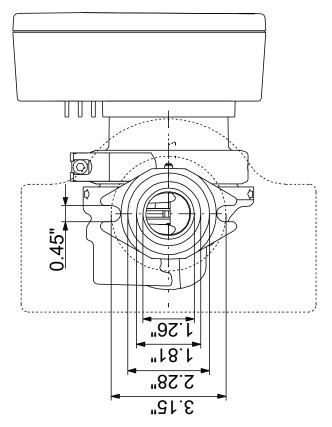
Created by: Phone:

**Date:** 4/22/2021

# On request MAGNA1 32-60 F 60 Hz





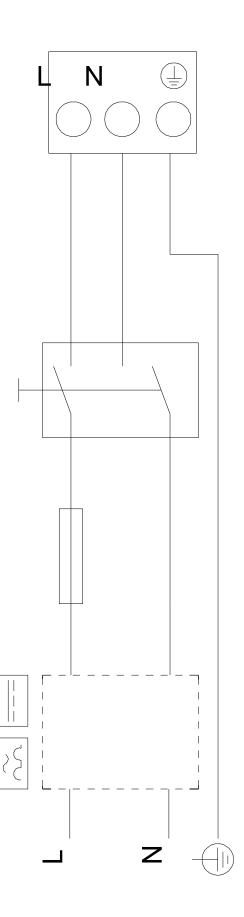




Created by: Phone:

**Date:** 4/22/2021

# On request MAGNA1 32-60 F 60 Hz





Created by: Phone:

**Date:** 4/22/2021

### Order Data:

Product name: MAGNA1 32-60 F

Amount: 1

Product No.: On request

Total: Price on request