

ATTENDEE INFORMATION



VIRTUAL CONFERENCE

NOVEMBER 2-14 2020

Food and Beverage international virtual show to enhance two-way trade.

EXHIBITOR: EVENT BENEFITS AND NETWORKING GUIDE

The New Americas Food and Beverage Show: Virtual Event Platform with Intelligent Event Matchmaking Software

Here is what you need to know:

Early-bird registration is \$10 through October 18th. Register today before prices go up.

- · Full access to entire conference agenda
- · Create a unique user profile.
- Attendees who were pre-registered to attend the November in person event will be automatically registered to attend the virtual Americas Food and Beverage event at no additional cost to them

Register at:

www.AmericasFoodandBeverage.com



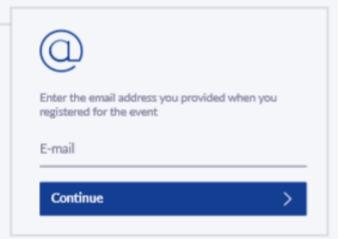


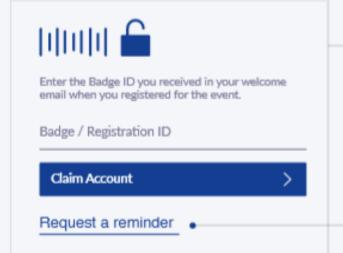
Accessing your Account

All you need to access your account is for your email address to be registered with the event, besides that, just follow the steps below.

Enter your Email

This <u>needs</u> to be the email that you registered with for the Event. If your email is not registered, contact the organiser or support@grip.events





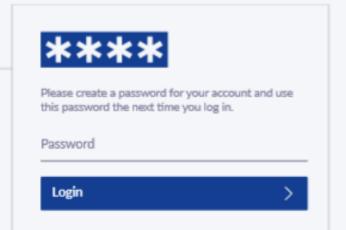
Enter your Badge / Registration ID

As part of registering for the Event you'll have received a unique Registration or Badge ID. Enter it to claim your account.

Requesting a Reminder will send you an email with your ID (check your spam folder)!

Create a Password

You'll use this password moving forward to access your account on Grip. You can always reset it in case you forget it.







Networking

Connections and Meetings are a core element of a successful event experience. We've made this as easy as possible, distilling it down to just 4 simple steps to get a calendar full of meetings:

Request Get recommendations, search and scroll through lists to request meetings for a time and date that works for you. Accept Receive incoming meeting requests via notifications or in your email and accept them to have them synced to your personal calendar. Join Join

Virtual Meetings can be joined 5 minutes before the scheduled start time. You can join the meeting from your email or the platform by clicking:



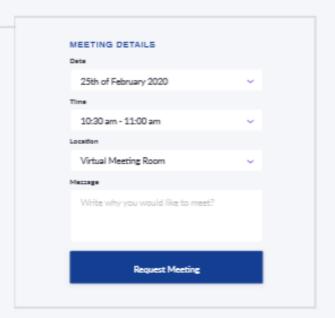
Rate

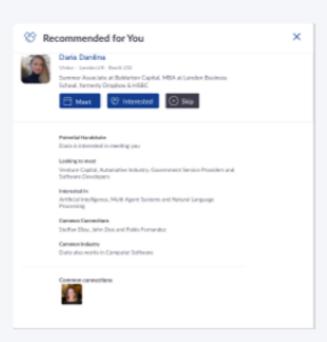
Give anonymous feedback on your meeting with "Good", "Bad" or "Didn't Happen" and give a reason for your rating to qualify your post-event followups.

PRO TIP

To get the best recommendations of people to meet and increase the chances that people accept your meetings one element is absolutely crucial: complete your profile!

Add a profile image, fill out your summary and select your preferences in the event-specific questions.





Besides being able to request meetings, mark people with "interested" or "skip". If someone is also interested in you, chat with them and grow your network!



